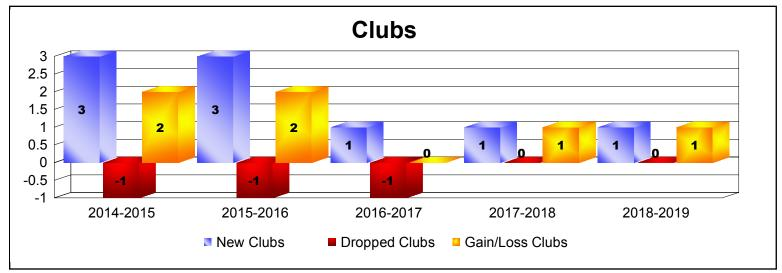
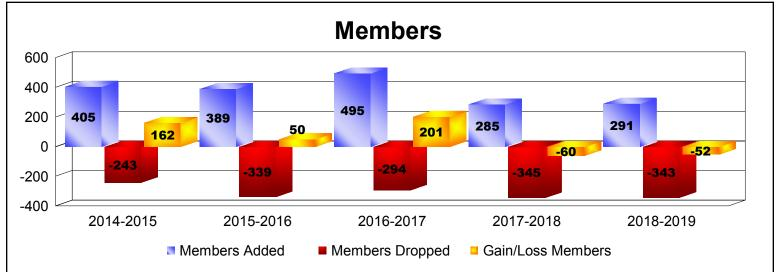
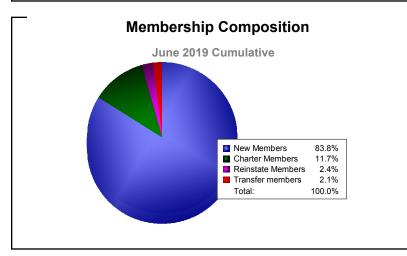
District LD 8

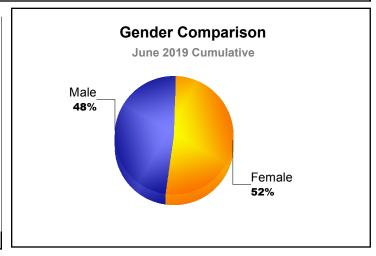
As of June 2019 Cumulative

| Year | New Clubs | Dropped Clubs | Gain/ Loss Clubs | New Members | Charter Members | Reinstate Members | Transfer Members | Total Member Added | Total Members Dropped | Gain/ Loss Members |
|-----------|--------------|------------------|------------------------|----------------|--------------------|----------------------|---------------------|--------------------------|-----------------------------|--------------------------|
| 2014-2015 | 3 | -1 | 2 | 311 | 78 | 12 | 4 | 405 | -243 | 162 |
| 2015-2016 | 3 | -1 | 2 | 309 | 76 | 2 | 2 | 389 | -339 | 50 |
| 2016-2017 | 1 | -1 | 0 | 444 | 32 | 13 | 6 | 495 | -294 | 201 |
| 2017-2018 | 1 | 0 | 1 | 246 | 26 | 10 | 3 | 285 | -345 | -60 |
| 2018-2019 | 1 | 0 | 1 | 244 | 34 | 7 | 6 | 291 | -343 | -52 |
| Average | 2 | -1 | 1 | 311 | 49 | 9 | 4 | 373 | -313 | 60 |









MBR0065 Page 1 of 1 10/3/2019 3:07:46PM